



Distance to target

WEEE Ireland 14 October 2020

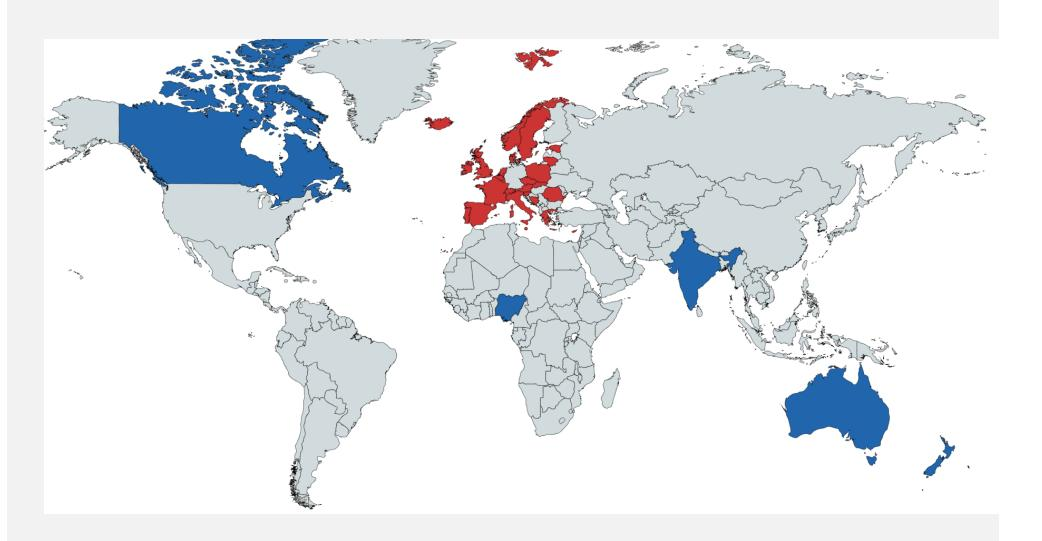


- Who are we?
- The nature of the problem?
- Issues of concern?



# WORLDWIDE

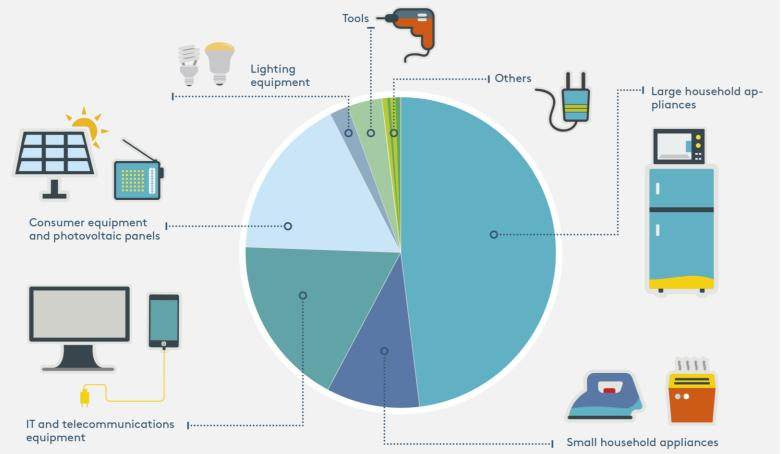




# REPRESENTATIVE



Representative of the entire sector



© EERA

# **LEADERSHIP**

Two-thirds of PROs in the WEEE Forum are market leaders



# COMPETENCE



EEE placed on market

WEEE collected

Return rate

Collection target performance

Recovery & recycling rates

Depollution results

Input & Output fractions

Product Information System

Collection methods

Regulation & policies

Actors

Composition of WEEE

Materials arising

Stocks & flows

Components

Information for treatment facilities (I4R)

Campaigns

CO<sub>2</sub> footprint

Standards

Uniform audit procedures

Due diligence



- Who are we?
- The nature and scale of the problem?
- Issues of concern?



# THE NATURE OF THE PROBLEM









#### THE NATURE OF THE PROBLEM














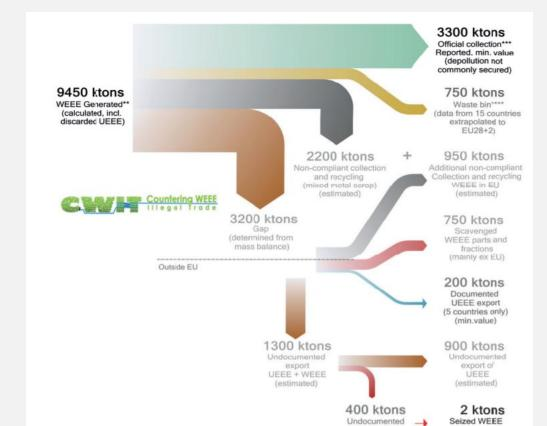


When you responsibly dispose of your e-waste these materials are properly recycled and can contribute to the production of new devices and limit the costly and environmentally harmful extraction of new materials.



# THE SCALE OF THE PROBLEM

Why we do what we do



export of

WEEE

(estimated)

snipments

(reported)

(min. value)









- Who are we?
- The nature and scale of the problem?
- Issue of greatest concern?





Figure 7. Overview of collection rate compared to EEE POM of three preceding years for Member States of the EU-28, Switzerland, Iceland, and Norway 100% 90% 80% 70 % **Collection Target** 60% 47% 48% 49% 50% 50% 50% 51% 52% 53% 54% 54% 55% 56% 1 50 % 42% 42% 40% 30 % 20% 10 % 2016 2017 2018

Most Member States do not attain the 2019 65% collection target.





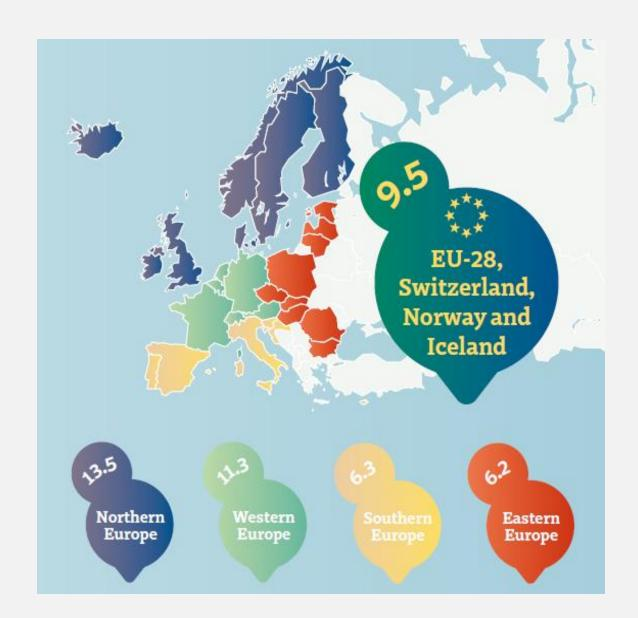
**Figure 6.**85% WEEE Generated target, 65% EEE POM target, and WEEE collection




The tonnages collected do not attain the collection target, neither the 65% EEE POM target nor the 85% WEEE Generated target.







Collection of WEEE went up from 7.3 kg/inh in 2010 to 9.5 kg/inh in 2018.





2018		Northern Europe	Western Europe	Southern Europe	Eastern Europe
Collection target (kg/inh)	85% WEEE Generated	19.2	17.2	15.1	10.2
	65% EEE POM	17.6	16.1	9.5	8.6
Distance to collection target (kg/inh)	WEEE Generated	5.7	6.0	8.8	4.0
	EEE POM	4.1	4.8	3.2	2.4

The distance to the 65% EEE placed on market target is, on average, 3.9 kg/inhabitant. For the 85% WEEE Generated target, it is 6.4 kg/inhabitant. The two targets are not equivalent. The WEEE Generated target is more ambitious.



# WHAT WE DO



The UNITAR report and joint vision will be published and discussed at an event on 24 November 2020, in Brussels.

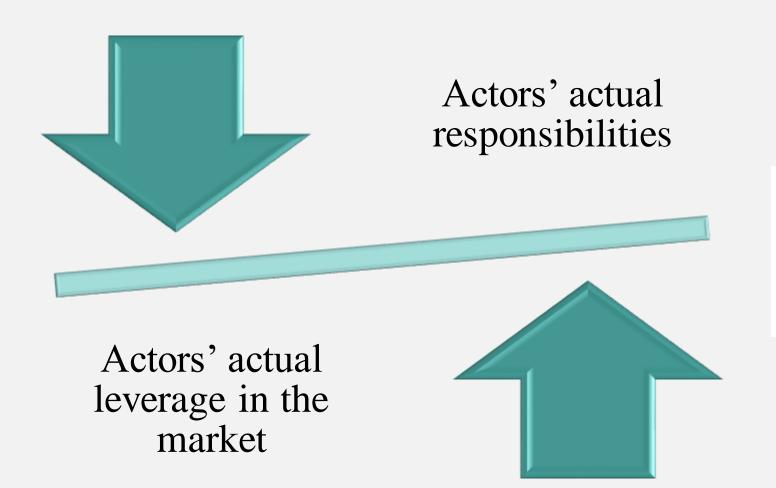






Extended responsibility, not exclusive responsibility





Some Member States interpret EPR as meaning *exclusive* producer responsibility rather than *extended* producer responsibility



One last thing...

# **STANDARDS**







The vast majority of stakeholders support the idea of an Implementing Act making the normative requirements of EN 50526 legally binding. We call on the Commission and the Member States to act accordingly.



Thank you.

pascal.leroy@weee-forum.org